

## DAKOTA / JAYDEN / OLIVIA TWIN TRUNDLE

5105 DA-TW-TD-WH

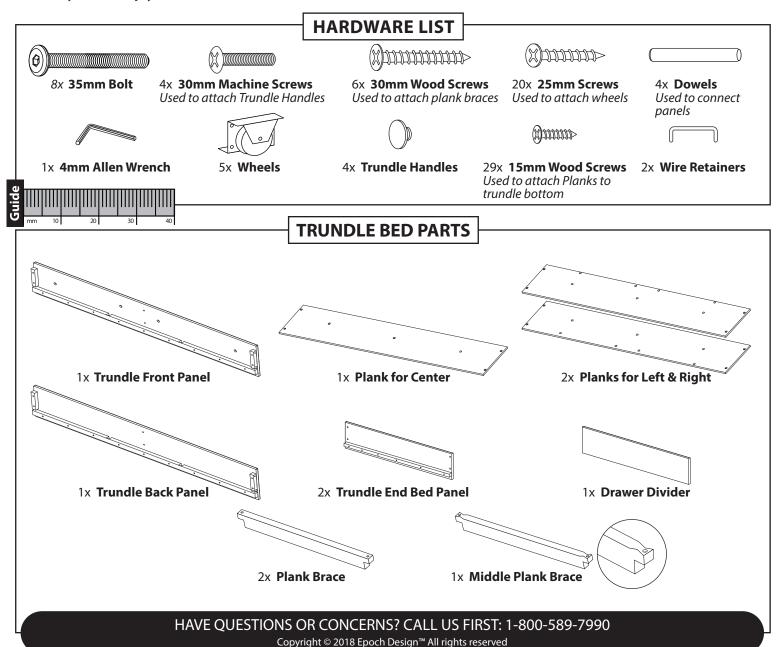
Congratulations on the purchase of your Dakota / Jayden / Olivia Twin Trundle. This trundle has been crafted to the highest standards of quality and safety and will give you many years of enjoyment and practical use.

Because this trundle is composed of wood there will be variations in color and grain, and minor checking may occur. This is normal and does not compromise the integrity of your trundle.

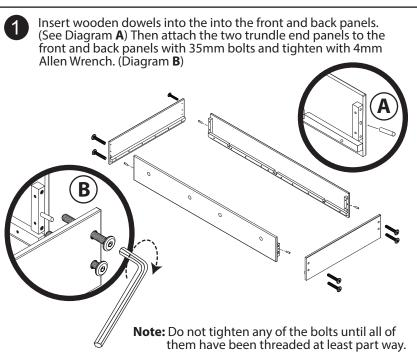
On this insert you will find a list of hardware and parts necessary for assembly, as well as detailed instructions. Assembly is quite simple and requires only a Phillips Head screwdriver. The use of a power drill with the torque <u>setting</u> on low and a Phillips Head attachment is helpful but not necessary. Assembly will be most easily accomplished if you take the time to carefully sort the hardware and familiarize yourself with the function of each piece.

If you need assistance with assembly, part replacement or any other matter, contact the Toll-Free Epoch Design Service Center from anywhere in the Continental United States, Monday through Friday, 9AM - 5PM Pacific Standard Time at 1-800-589-7990. You may also fax your request or comments to 425-284-0885 or email info@epochbydesign.com and a service representative will respond.

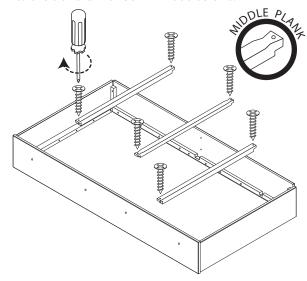
Thank you and Enjoy



2/2 01-Oct-2018

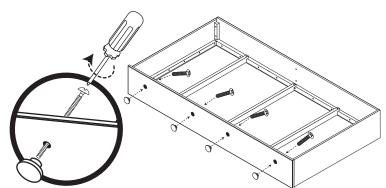


Attach the two plank braces and middle plank brace to the trundle with 30mm wood screws.

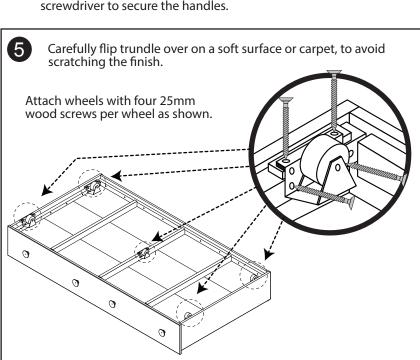


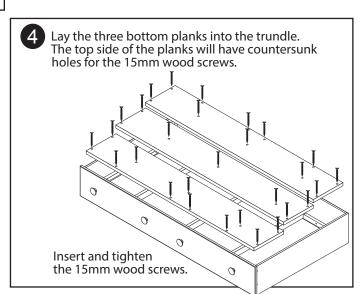
The braces should lay flush with the surrounding ledge.

Attach the trundle handles with 30mm machine screws.



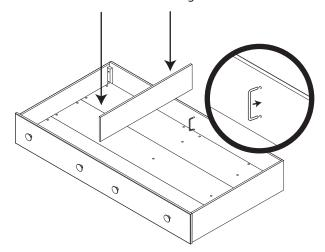
Hold the handle tight to the drawer face and use a Phillips Head screwdriver to secure the handles.





## OPTIONAL STORAGE

To use the bottom bed as a storage drawer, insert the wire retainers and slide the drawer dividers into the wire retainers down the grooves on the dividers.



Have a question? Need a part ASAP? Please call 1-800-589-7990 (Monday through Friday 9am to 5pm PST).